MAJEDIE INVESTMENTS PLC

Monthly Factsheet

Company Information

Founded in 1910, Majedie Investments PLC is an investment trust listed on the London Stock Exchange. In January 2023, the Company appointed Marylebone Partners LLP as its investment manager, whilst moving to a 'liquid endowment' strategy designed to deliver attractive real returns. With equities at its heart, the approach is long-term and fundamental. It emphasises differentiated return sources but does not incorporate deeply illiquid or hard-to-value assets. Marylebone Partners draws upon a proprietary ideas network, which the firm's principals have built over several decades at industry-leading firms, to source each portfolio investment.

The Majedie Investments PLC portfolio concentrates on three complementary strategies:

Special Investments

These are eclectic opportunities with high return potential, including coinvestments, thematic funds and special purpose vehicles. These situations are often challenging to access and rarely come to the attention of other investors. All Special Investments are marked to market on a regular basis, and are expected to be monetised within 36 months of initiation.

External Managers

This strategy involves allocations to leading specialist funds that pursue a fundamental skill-based approach, capitalising on structural inefficiencies in specific niche areas. Each manager in the Majedie portfolio has a distinct style and/or expertise in a geographic region or industry sector. Marylebone Partners has extensive experience of identifying best-in-class funds globally, with a preference for independent owner-operated boutiques whose managers' interests are aligned.

Direct Investments

This strategy focuses on long-term, non-consensual investments in the public equities of value-creating companies. Portfolio companies have robust growth prospects, good levels of business profitability, and unappreciated earnings power. The selection process targets idiosyncratic bottom-up opportunities, combined to provide high active share and no inherent style or sectoral bias.

31 March 2024

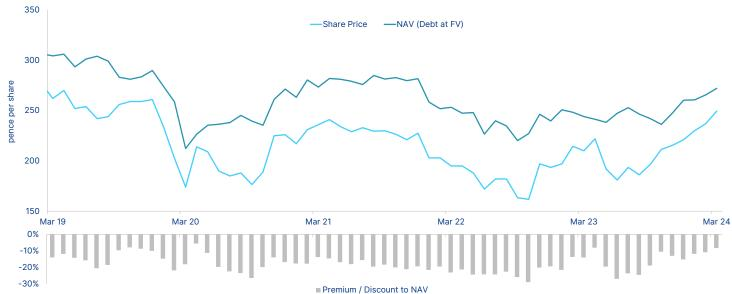
Investment Objective

The Company's investment objective is to deliver long-term capital growth whilst preserving shareholders' capital and paying a regular dividend.

The performance target is to achieve net annualised total returns (in GBP) of at least 4 per cent. above the UK CPI, over rolling five-year periods.

Key Facts	
Share Price	249.5p
Market Capitalisation	£132.2m
Total Assets	£165m
Shares in issue	52,998,795
Ticker	MAJE.LN
Sector	Flexible
Dividend payable	Quarterly
NAV per Share (Debt at Fair Value)	272.1p
Premium / Discount (Debt at Fair Value)	-8.3%
Debt at Fair Value	£20.8m
Financial Year End	30 September
AGM	January
Quarterly dividend to 30.09.23	1.8p
Dividends are paid quarterly at 0.75% of NAV	





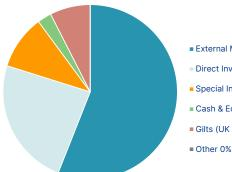
Price per share and Premium / Discount are based on the Company's estimated Net Asset Value released to the market. Marylebone Partners assumed management of the portfolio on 25 January 2023.

Performance Analy				
	MTD	FY-to-Date 01/10/23 to 31/03/2024	3YR (ann.)	5YR (ann.)
Net Asset Value (Debt at FV)	2.4%	14.1%	3.7%	1.7%
Total Shareholder Return	5.3%	28.1%	6.4%	3.6%

Strategy		Current Month	
		Allocation	Contribution
Special Investments		10%	2 bps
External Managers		56%	+151 bps
Direct Investments		24%	+105 bps
Other		0%	0 bps
Cash & Equivalents*		10%	+7 bps
· · · · · · · · · · · · · · · · · · ·	Total	100%	+265 bps

* Includes gilts, the cost of gearing & expenses

Strategy Allocation



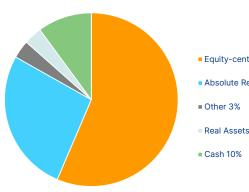
External Managers 56%

- Direct Investments 24%
- Special Investments 10%
- Cash & Equivalents 3%
- Gilts (UK Treasuries) 7%



Refers to GICS regional classification (in the case of direct investments), or area of primary geographic focus (in the case of external managers).

Role in Portfolio Classification



Equity-centric	56%

- Absolute Return 27%
- Real Assets 3%

18%

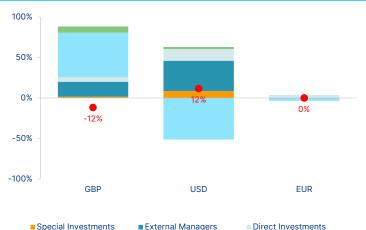
29% 2%

51%

Active Currency Exposure

Asset Hedge

Active Net of Hedges



Others

Liquidity Analysis ^(I)		Fair Value Hierarchy ^(II)	
<30 days	36%	Level I	
30-90 days	46%	Level II	
90-365 days	12%	Level III	
>365 days	6%	Cash	

Largest Special Investment Holdings			
Security	Profile	Holding	
Project Fiber	Co-invest	2.0%	
Project Uranium	Thematic	1.7%	
Project Challenger	Co-invest	1.6%	
Project Bungalow	Co-invest	1.2%	
Project Sherpa	Co-invest	1.2%	

Largest External Manager Holdings			Largest Direct Invest
Security	Specialism	Holding	Security
Helikon Long Short Equity	Regional (Europe)	6.3%	Global X Copper Miners
Silver Point	Credit	5.9%	KBR
Millstreet	Credit	5.9%	Weir Group
Contrarian EM	EM Credit	5.7%	Computacenter
Paradigm BioCapital	Sector (Healthcare)	4.9%	UnitedHealth Group Inc

Largest Direct Investment Holdings			
Security	Profile	Holding	
Global X Copper Miners ETF	Commodities	3.4%	
KBR	Govt Services	2.2%	
Weir Group	Industrials	1.9%	

Cash

Computer Services

Healthcare

1.8%

1.7%

Important Informatio

(i) Liquidity analysis assumes a liquidation of all assets under management. For Direct holdings, the days liquidity is calculated at one-third of the three-month average daily trading volume. For external manager and special investment holdings, it is assumed that any applicable soft lock up fees are paid.

(ii) As part of the disclosure requirements for fair value measurements, an entity shall classify fair value measurements using a "fair value hierarchy" that categorises the inputs to valuation techniques used to measure fair value. The fair value hierarchy has three different levels and gives the highest priority to quoted (unadjusted) prices in active markets and the lowest priority to unobservable inputs. Level 1 inputs are quoted prices (unadjusted) in active markets for identical assets and liabilities the entity can access at the measurement date; Level 2 inputs are inputs other than quoted prices included within Level 1 that are observable for the asset and liability, either directly or indirectly and Level 3 inputs are unobservable inputs for the asset or liability. Investments in external funds for which a NAV is calculated on a monthly basis and in which subscriptions and redemptions are permitted on a monthly or quarterly basis have been classified as Level 2, whilst special investments in which there is no observable pricing in markets have been classified as Level 3

The contents of this report have been issued and approved on 11 April 2024 by Marylebone Partners LLP ("Marylebone") in its capacity as alternative investment fund manager of Majedie Investments PLC ("the Company"). Marylebone Partners LLP is authorised and regulated by the Financial Conduct Authority (Firm Reference Number: 596118). Marylebone is registered in England and Wales (Company Number: OC381480) and has its registered office at: 65 Compton Street, London, EC1V 0BN, United Kingdom. The Company is registered in England and Wales (Company Number 109305) and has its registered office at: Dashwood House Old Broad Street, registered in tergistered in tergist

The Company

Majedie Investments PLC Dashwood House Old Broad Street London EC2M 1QS Tel: +44 (0)20 3468 9910 Email: wb@marylebonepartners.com www.majedieinvestments.com

The Manager

Marylebone Partners LLP Second Floor, 35 Portman Square London W1H 6LR Tel: +44 (0)20 3468 9910 Email: contacts@marylebonepartners.com www.marylebonepartners.com

Press & PR

TB Cardew 29 Lincoln's Inn Fields London WC2A 3EG Tel: +44 (0)20 7930 0777 Email: majedie@tbcardew.com www.tbcardew.com

Marylebone Partners LLP is authorised and regulated by the Financial Conduct Authority